# **Changes in Bacterial Density, CO<sub>2</sub> Evolution and Enzyme Activities in Poultry Dung Amended Soil**

Lakshmikanti Bhoi, Pramod Chandra Mishra\*

Department of Environmental Sciences, Sambalpur University, Orissa, India. Email: \*profpcmishra@gmail.com

Received March 31st, 2012; revised April 28th, 2012; accepted May 12th, 2012

# ABSTRACT

The utilization of cattle and poultry manure as organic fertilizer improves soil productivity, but arsenic contaminated poultry dung may interfere in soil metabolism and soil fertility. The study was conducted to assess the effects of poultry dung as well as arsenic contamination on soil properties in 1%, 3% and 5% poultry dung amended soil and 1, 5 and 10 ppm sodium arsenite contaminated soil. pH and conductivity were found to be increasing with increase in poultry dung amended soil than that of arsenic contaminated soil. Soil bacteria,  $CO_2$  evolution and enzymatic activities like amylase, invertase and dehydrogenase were also found higher in poultry dung amended soil suggesting the effectiveness of poultry dung in enhancing soil productivity, even if it was contaminated by As through feed additive.

Keywords: Soil; Poultry Dung; Arsenic; Soil Enzyme; CO<sub>2</sub> Evolution; Bacteria

# **1. Introduction**

The increasing demand of chicken meat has prompted more poultry farming with consequent effects on increased utilization of organic wastes (e.g. chicken dung manure) as fertilizers. Organic wastes contain varying amounts of water, mineral nutrients, organic matter [1,2]. While the use of organic wastes as manure has been in practice for centuries world-wide [3,4], there still exists a need to assess the potential impacts of poultry manure on soil chemical properties and crop yield and in particular evaluating the critical application levels. Moreover, the need and utilization of poultry manure has overtaken the use of other animal manure (e.g. pig manure, kraal manure) because of its high content of nitrogen, phosphorus and potassium [5,6]. Escalating prices of inorganic fertilizers due to the increase in the fuel prices has also prompted the use of poultry manure [7]. Similarly, organic wastes are also being advocated for by different environmental organizations world-wide to preserve the sustainability of agricultural systems. Recent studies have shown a host of nutrient management practices undertaken by small scale African farmers [8]. While the relative adoption rates between organic and mineral nutrients vary by location, the incidence of organic practices is often more than the use of mineral fertilizers. Increase in nitrogen levels from 40% - 60% and 17% -38% with respect to control for Norfolk sandy soils and

\*Corresponding author.

Cecil sandy loam soils, respectively following application of manure has been reported [9]. In addition, application of poultry manure to soil enhances concentration of water soluble salts. Plants absorb plant nutrients in the form of soluble salts, but excessive accumulation of soluble salts (or soil salinity) suppresses plant growth.

Roxarsone is added to poultry feed at the rate of 22.7 to 45.4 grams per ton, or 0.0025 to 0.005 per cent as feed additive [10]. Most of the roxarsone passes through the birds and is excreted unchanged. Each broiler excretes about 150 milligrams of roxarsone during the 42-day growth period in which it is administered [11]. Chemical and microbial reactions readily transform roxarsone into inorganic forms of arsenic. These inorganic forms are then subject to a variety of chemical and biological reactions in the soil. Soil mineralogy, soil moisture, soil pH, and microbial reactions all determine arsenic mobility and its toxicity.

# 2. Materials and Methods

The physico-chemical analysis like pH, conductivity, organic carbon, nitrate, phosphate and arsenic content of soil samples were done following standard methods. pH and conductivity were measured using digital pH meter and conductivity meter with automatic temperature compensation and calibrated with calibration solutions [12]. Organic Carbon was determined by Walkey-Black titration method [13], Nitrate was estimated by phenol disul-



phonic acid method [14] and phosphate by stannous chloride method [15]. Estimation of arsenic was done by silver diethyldithiocarbamate method [16].

Amylase and invertase activities in soil were measured employing Sorenson's buffer (0.06 M) with 1% soluble starch for amylase activity and 5% soluble starch for invertase activity [17]. The dehydrogenase activity was estimated by 2,3,5-tetrazolium chloride reduction technique [18]. The CO<sub>2</sub> evolution from soil was measured by alkali absorption method [19,20]. Dilution plate technique was employed for the enumeration of soil bacteria [21].

Laboratory experiment was conducted taking arsenic contaminated soil and poultry dung amended soil to study the soil parameters. Arsenic contaminated soil (1 ppm, 5 ppm and 10 ppm), poultry dung amended soil (1%, 3% and 5%) and control with only soil (3 replicates) were selected. The soil biochemical parameters were measured on  $0^{\text{th}}$ ,  $15^{\text{th}}$ ,  $30^{\text{th}}$ ,  $45^{\text{th}}$  and  $60^{\text{th}}$  day.

#### 3. Results and Discussion

#### 3.1. Physico-Chemical Characteristics

**pH:** The pH of soil samples was found to be alkaline in nature. pH in arsenic contaminated soil varied from 8.22  $\pm$  0.31 (0<sup>th</sup> day) to 8.26  $\pm$  0.29 (60<sup>th</sup> day) (F<sub>1</sub> = 470.846\*, F<sub>2</sub> = 7.384\*\*, p < 0.05), where as pH of poultry dung amended soil varied from 8.42  $\pm$  0.35 (0<sup>th</sup> day) and 8.5  $\pm$  0.31 (60<sup>th</sup> day) (F<sub>1</sub> = 309.611\*, F<sub>2</sub> = 7.567\*\*, p < 0.05). However, the pH of control sample was found to be less than that of arsenic contaminated and poultry dung amended soils (**Table 1**). The pH levels were expected to rise with the addition of the poultry dung due to release of ammonia from the decomposing manure.

**Conductivity:** Conductivity was found to be increasing with increase in arsenic concentration and poultry

dung in soil. In arsenic contaminated soils, conductivity ranged from  $49.64 \pm 2.74 \ \mu\text{S/cm}$  on 0<sup>th</sup> day to  $52.54 \pm 1.34 \ \mu\text{S/cm}$  on  $60^{\text{th}}$  day (F<sub>1</sub> =  $3.607^{**}$ , F<sub>2</sub> =  $9.393^{**}$ , p < 0.05) where as it was highest ( $280.7 \pm 121.77 \ \mu\text{S/cm}$ ) on  $60^{\text{th}}$  day and lowest ( $277.46 \pm 121.21 \ \mu\text{S/cm}$ ) on  $0^{\text{th}}$  day (F<sub>1</sub> =  $113703.2^*$ , F<sub>2</sub> =  $40.573^{**}$ , p < 0.05) in poultry dung amended soil. Like pH, conductivity of control was found less than that of arsenic contaminated and poultry dung amended soils (**Table 1**). Soil EC is the indication of the salinity status of the soil. The high EC in poultry dung is attributable to higher salt levels of N and P nutrients which are proportionally high.

**Organic carbon:** The organic carbon content in poultry dung amended soils showed an increase with  $43.4 \pm 1.04 \text{ mg/g}$  on 0<sup>th</sup> day to  $47.26 \pm 0.6 \text{ mg/g}$  on 60<sup>th</sup> day (F<sub>1</sub> =  $33.24^*$ , F<sub>2</sub> =  $0.342^{**}$ , p < 0.05). But in case of arsenic contaminated soil it was found reverse as  $32.3 \pm 4.15$  mg/g on 0<sup>th</sup> day to  $31.2 \pm 4.68$  mg/g on 60th day (F<sub>1</sub> =  $58.17^*$ , F<sub>2</sub> =  $28.532^*$ , p < 0.05) which is less than that of control (**Table 1**).

**Nitrate:** The nitrate content in arsenic contaminated soil was lower than control and was found to be  $0.211 \pm 0.022 \text{ mg/g}$  on 0<sup>th</sup> day which gradually decreased with increase in days to  $0.129 \pm 0.058 \text{ mg/g}$  on 60<sup>th</sup> day (F<sub>1</sub> =  $5.344^{**}$ , F<sub>2</sub> =  $16.361^{*}$ , p < 0.05). Poultry dung amended soil showed increased nitrate content with increase in days as  $0.271 \pm 0.022 \text{ mg/g}$  on 0<sup>th</sup> day to  $0.298 \pm 0.012 \text{ mg/g}$  on 60<sup>th</sup> day (F<sub>1</sub> =  $3.877^{**}$ , F<sub>2</sub> =  $0.277^{**}$ , p < 0.05) (**Table 1**).

**Phosphate:** The phosphate content in arsenic contaminated soil was found to be much lower than that of control and poultry dung amended soil. In control the phosphate content was found to be 4.16 mg/g on 0<sup>th</sup> day and 4.39 mg/g on 60<sup>th</sup> day. Both Arsenic contaminated and poultry dung amended soil showed decreased phosphate content in soil with increase in days *i.e.*  $2.95 \pm 0.15$ 

Table 1. pH, EC, OC, nitrate and phosphate content of arsenic contaminated and poultry dung amended soil.

parameters↓	days↓	control	Arsenic contaminated soil				poultry dung amended soil			
			1 ppm As	5 ppm As	10 ppm As	Avg.	1% PD	3% PD	5% PD	Avg.
$\mathrm{pH}^{*}$	0	7.82	7.92	8.2	8.54	$8.22\pm0.31$	8.02	8.56	8.69	$8.42\pm0.35$
	60	7.85	8	8.21	8.58	$8.26\pm0.29$	8.15	8.59	8.76	$8.5\pm0.31$
$\mathrm{EC}^*$	0	49.46	48.09	48.03	52.81	$49.64 \pm 2.74$	143.1	310.7	378.6	277.46 ± 121.21
	60	51.52	51.07	52.85	53.71	$52.54 \pm 1.34$	145.8	313.8	382.5	280.7 ± 121.77
Organic Carbon**	0	35.2	34.8	34.6	27.5	$32.3\pm4.15$	42.9	42.7	44.6	$43.4 \pm 1.04$
	60	36.8	33.6	34.2	25.8	$31.2\pm4.68$	46.7	47.2	47.9	$47.26\pm0.6$
Nitrate*	0	0.241	0.236	0.205	0.193	$0.211\pm0.022$	0.258	0.259	0.297	$0.271\pm0.022$
	60	0.198	0.195	0.113	0.081	$0.129\pm0.058$	0.288	0.295	0.312	$0.298\pm0.012$
Dh h - + - *	0	4.16	3.12	2.93	2.81	$2.95\pm0.15$	4.86	4.89	4.92	$4.89\pm0.03$
Phosphate*	60	4.39	2.28	2.18	2.14	$2.2 \pm 0.07$	3.66	3.38	3.31	$3.45\pm0.18$

\*Significant; \*\*Not significant (Two-way ANOVA, p < 0.05).

mg/g to  $2.2 \pm 0.07$ mg/g (F<sub>1</sub> = 11.839\*, F<sub>2</sub> = 4.178\*\*, p < 0.05) and 4.89  $\pm$  0.03 mg/g to 3.45  $\pm$  0.18 mg/g (F<sub>1</sub> = 0.037\*\*, F<sub>2</sub> = 5.746\*\*, p < 0.05) respectively (**Table 1**).

Mitchell and Donald reported that repeated application of poultry litter can increase the soil carbon content along with nitrogen and phosphorus [22]. With addition of poultry dung, there was increased phosphate content [2, 23] where in case of arsenic contaminated soil, the organic carbon, nitrate and phosphate content was found lower than control which may be due to their utilization by microbial components in soil.

#### 3.2. Soil Bacteria

The total soil bacterial (×10<sup>3</sup> CFU/g soil) population was found to be higher in poultry dung amended soil than that of control and As contaminated soil. In arsenic contaminated soil, it was found decreasing with increasing days *i.e.* 20 ± 2 on 0<sup>th</sup> day to 13 ± 2 on 60<sup>th</sup> day. Whereas, control and poultry dung amended soil showed increased soil bacterial density with increasing days *i.e.* 24 on 0<sup>th</sup> day to 31 on 60<sup>th</sup> day and 36 ± 4 on 0<sup>th</sup> day to 40 ± 2 on 60<sup>th</sup> day respectively (**Figure 1**).

Many authors have reported toxic effects of various metals on microorganisms and found heavy metals as known inhibitors of bacterial population [24-30]. They are of the view that microorganisms are the first group of soil organisms to be affected because of their ubiquity, abundance, shape and small size and consequently extremely large surface area to volume ratio. It is known that sufficient metal exposure would normally results in immediate death of cells due to changes in their viability or competitive ability.In case of Poultry dung contaminated with As, there was no detrimental effect on soil bacteria.

#### 3.3. CO<sub>2</sub> Evolution

The rate of  $CO_2$  evolution (g/m<sup>2</sup>/hr) was found to be

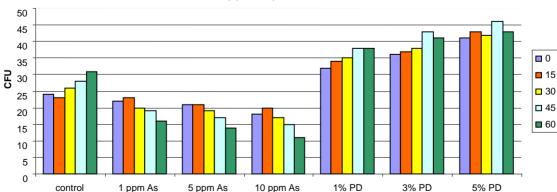
higher in poultry dung amended soils than the control and arsenic contaminated soils (**Figure 2**). Control soil showed CO<sub>2</sub> evolution of 0.083 on 0<sup>th</sup> day and 0.095 on  $60^{th}$  day. Arsenic contaminated soil showed decreased CO<sub>2</sub> evolution of  $0.053 \pm 0.014$  on 0<sup>th</sup> day to  $0.031 \pm$ 0.009 on  $60^{th}$  day. Whereas poultry dung amended soil showed an increased CO<sub>2</sub> evolution of  $0.226 \pm 0.038$  on 0<sup>th</sup> day to  $0.341 \pm 0.018$  on  $60^{th}$  day. Such significant increase may be due to the fact that the poultry dung amendments in soil provide the nutritive elements for mineralization by micro flora [31-33].

### 3.4. Soil Enzymes

**Amylase Activity:** Amylase activity (mg glucose/g soil/ 24 hr) varied from 0.689 on 0<sup>th</sup> day to 0.744 on 60<sup>th</sup> day in control and 0.723  $\pm$  0.077 on 0<sup>th</sup> day to 0.786  $\pm$  0.043 on 60<sup>th</sup> day in poultry dung amended soil. Unlike control and poultry dung amended soil, arsenic contaminated soil showed a decreased amylase activity with increase in days *i.e.* 0.577  $\pm$  0.095 on 0<sup>th</sup> day to 0.383  $\pm$  0.118 on 60<sup>th</sup> day (**Figure 3**).

**Invertase Activity:** Invertase activity (mg glucose/g soil/24 hr) also showed the same trend as that of amylase activity. It varied from 1.595 on 0<sup>th</sup> day to 1.662 on 60<sup>th</sup> day in control and  $0.812 \pm 0.482$  on 0<sup>th</sup> day to  $2.108 \pm 0.091$  on 60<sup>th</sup> day in poultry dung amended soil. Unlike control and poultry dung amended soil, arsenic contaminated soil showed a decreased invertase activity with increase in days *i.e.*  $0.812 \pm 0.482$  on 0<sup>th</sup> day to  $0.717 \pm 0.453$  on 60<sup>th</sup> day (**Figure 4**).

**Dehydrogenase Activity:** Like amylase and invertase activity, dehydrogenase activity ( $\mu$ g triphenyl formazan /g soil/24 hr) showed an increased value in respect to days with 2.436 on 0<sup>th</sup> day to 2.603 on 60<sup>th</sup> day in control and 2.562 ± 0.472 on 0<sup>th</sup> day to 2.885 ± 0.226 on 60<sup>th</sup> day in poultry dung amended soil. Arsenic contaminated soil



SOIL BACTERIA

Figure 1. Soil bacteria in contaminated soil and poultry dung amended soil. Arsenic contaminated soil:  $(F_1 = 9.723^*, F_2 = 0.871^{**}, p < 0.05)$ ; Poultry dung amended soil:  $(F_1 = 141.99^*, F_2 = 13.471^*, p < 0.05)$ ; \*Significant; \*\*Not Significant (Two-way ANOVA).

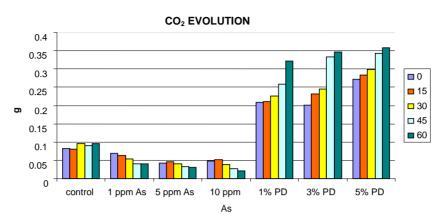


Figure 2. CO<sub>2</sub> evolution in arsenic contaminated soil and poultry dung amended soil. Arsenic contaminated soil:  $F_1 = 13.108^*$ ,  $F_2 = 3.36^*$ , p < 0.05); Poultry dung amended soil: ( $F_1 = 48.797^*$ ,  $F_2 = 4.83^*$ , p < 0.05); \*Significant (Two-way ANOVA).

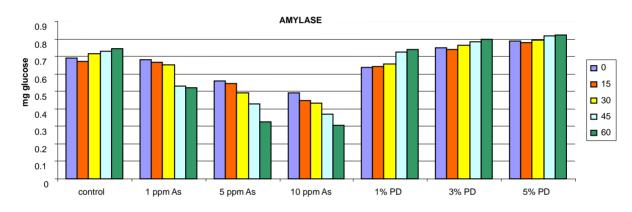


Figure 3. Amylase activity in arsenic contaminated soil and poultry dung amended soil. Arsenic contaminated soil: ( $F_1 = 28.042^*$ ,  $F_2 = 3.535^*$ , p < 0.05); Poultry dung amended soil: ( $F_1 = 69.542^*$ ,  $F_2 = 17.899^*$ , p < 0.05); \*Significant (Two-way ANOVA).

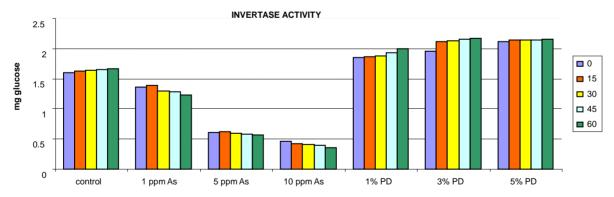


Figure 4. Invertase Activity in arsenic contaminated soil and poultry dung amended soil. Arsenic contaminated soil: ( $F_1 = 1069.054^*$ ,  $F_2 = 1.587^{**}$ , p < 0.05); Poultry dung amended soil: ( $F_1 = 199.081^*$ ,  $F_2 = 5.577^*$ , p < 0.05); \*Significant; \*\*Not Significant (Two-way ANOVA).

showed decreased enzyme activity with increase in days with  $1.891 \pm 0.219$  on  $0^{th}$  day to  $1.619 \pm 0.42$  on  $60^{th}$  day (**Figure 5**).

## 4. Conclusion

In poultry dung amended soils, bacterial density, CO<sub>2</sub>

evolution and the enzymatic activities significantly increased (P < 0.05) with increase in dung amendments indicative of favourable soil condition. It is known that sufficient metal exposure would normally results in immediate death of cells due to changes in their viability or competitive ability [29] which resulted in decreased

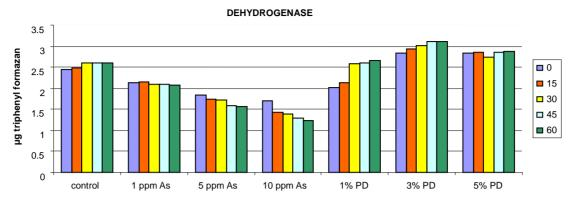


Figure 5. Dehydrogenase activity in arsenic contaminated soil and poultry dung amended soil. Arsenic contaminated soil: ( $F_1 = 97.384^*$ ,  $F_2 = 1.252^{**}$ , p < 0.05); Poultry dung amended soil: ( $F_1 = 20.97^*$ ,  $F_2 = 3.394^*$ , p < 0.05); \*Significant; \*\*Not Significant (Two-way ANOVA).

microbial population along with lower  $CO_2$  evolution in arsenic contaminated soil. The reduction in the level of activities of enzymes in arsenic contaminated soils may be due to 1) masking of active groups 2) by protein demodulation 3) by other effects on enzyme configuration 4) the decreased level of contribution from microorganisms and v) failure of the resistant organisms to elaborate the enzymes [34]. Therefore, poultry dung amendment favoured the soil fertility status.

## 5. Acknowledgements

The authors are thankful to the University Grants Commission, New Delhi for providing financial support in the form of a major research project (No.34-68/2008(SR) dt 24. 12. 2008) to PCM.

## REFERENCES

- D. R. Edwards and T. C. Daniel, "Environmental Impacts of On-Farm Poultry Waste Disposal: A Review," *Bioresource Technology*, Vol. 41, No. 1, 1992, pp. 9-33. <u>doi:10.1016/0960-8524(92)90094-E</u>
- [2] N. C. Brady and R. R. Weil, "The Nature and Properties of Soils," 11th Edition, Prentice Hall International, Inc., 1996.
- [3] D. C. Clay, V. Kelly, E. Mpyisi and T. Reardon, "Input Use and Conservation Investments among Farm Households in Rwanda: Patterns and Determinants," In: Barrett, Place and Aboud, Eds., *Natural Resources Management in African Agriculture: Understanding and Improving Current Practices*, CABI Publishing, Oxon and New York, 2002, pp. 103-114.
- [4] M. E. López- Masquera, F. Cabaleiro, M. S. Sainz, A. López-Fabal and E. Carral, "Fertilizing Value of Broiler Litter: Effects of Drying and Pelletizing," *Bioresource Technology*, Vol. 99, No. 13, 2008, pp. 5626-5633. doi:10.1016/j.biortech.2007.10.034
- [5] P. R. Warman, "The Effect of Fertilizer, Chicken Manure and Dairy Manure on Timothy Yield, Tissue Composition

and Soil Fertility," *Agricultural Wastes*, Vol. 18, No. 4, 1986, pp. 289-298. doi:10.1016/0141-4607(86)90074-0

- [6] A. J. Schjegel, "Effect of Composted Manure on Soil Chemical Properties and Nitrogen Use by Grain Sorghum," *Journal of Production Agriculture*, Vol. 5, No. 1, 1992, pp. 153-157.
- [7] F. Place, C. B. Barrett, F. H. Ade, J. J. Ramisch and B. Vanlauwe, "Prospects for Integrated Soil Fertility Management Using Organic and Inorganic Inputs: Evidence from Smallholder African Agricultural Systems," *Food Policy*, Vol. 28, No. 4, 2003, pp. 365-378. doi:10.1016/j.foodpol.2003.08.009
- [8] M. Uddin, A. Kashem and T. Osman, "Effect of Organic and Inorganic Amendments on the Phytoavailability of Phosphorous to Corn (*Zea mays*)," *Open Journal of Soil Science*, Vol. 2, No. 1, 2012, pp. 50-54. doi:10.4236/ojss.2012.21008
- [9] P. W. Chescheir, L. M. Westserman and L. M. Safley, "Laboratory Methods for Estimating Available Nitrogen in Manures and Sludge," *Agricultural Wastes*, Vol. 18, No. 3, 1986, pp. 175-195. doi:10.1016/0141-4607(86)90112-5
- [10] C. V. Miller, T. C. Hancock and J. M. Denver, "Environmental Fate and Transport of Arsenical Feed Amendments for Animal Agriculture," American Geophysical Union, 2000 Spring Meeting: Integrative Geoscience Solutions—A Start for the New Millennium, Washington DC, 30 May-3 June 2000.
- [11] A. K. Kpomblekou, R. O. Ankumah, and H. A. Ajwa, "Trace and Non Trace Element Contents of Broiler Litter," *Communications in Soil Science and Plant Analysis*, Vol. 33, No. 11-12, 2002, pp. 1799-1811.
- [12] M. L. Jackson, "Soil Chemical Analysis," Prentice Hall India, 1973, p. 498.
- [13] A. Walkley and I. A. Black, "Determination of Organic Carbon in Soil," *Soil Science*, Vol. 37, No. 1, 1934, pp. 29-38. doi:10.1097/00010694-193401000-00003
- [14] H. J. Harper, "The Accurate Determination of Nitrates in Soils. Phenoldisulfonic Acid Method," *Industrial and Engineering Chemistry*, Vol. 16, 1924, pp. 180-183. doi:10.1021/ie50170a037

- [15] S. R. Olsen, C. V. Cole, F. S. Watanabe and L. A. Dean, "Estimation of Available Phosphorus in Soils by Extraction with Sodium Bicarbonate," USDA Cire, US Gov. Print. Office, Washington DC, Vol. 939, 1954, pp. 1-19.
- [16] D. C. Ballinger, R. J. Lishaka and M. E. Gales, "Application of Silver Diethyldithiocarbamate Method to Determination of Arsenic," *Journal of the American Water Works Association*, Vol. 54, 1962, p. 1424.
- [17] P. C. Mishra, R. K. Mohanty and M. C. Dash, "Enzyme activity in Subtropical Surface Soils under Pasture," *Indian Journal of Agricultural Chemistry*, Vol. 12, 1979, pp. 9-24.
- [18] B. F. Casida, "Microbial Metabolic Activity in Soil as Measured by Dehydrogenase Determination," *Applied and Environmental Microbiology*, Vol. 34, 1977, pp. 630-636.
- [19] M. Witkamp, "Rate of Carbon Dioxide Evolution from the Forest Floor," *Ecology*, Vol. 47, 1966, pp. 492-494. <u>doi:10.2307/1932992</u>
- [20] J. P. E. Anderson, "Soil Respiration," In: A. L. Page, R. H. Miller and D. R. Kenney, Eds., *Method of Soil Analy*sis, Part 2, Chemical and Microbial Properties, 2nd Edition, 1982, pp. 837-871.
- [21] D. K. Jha, G. D. Sharma and R. R. Mishra, "Soil Microbial Population Numbers and Enzyme Activities in Relation to Altitude and Forest Degradation," *Soil Biology and Biochemistry*, Vol. 24, No. 8, 1992, pp. 761-767. <u>doi:10.1016/0038-0717(92)90250-2</u>
- [22] P. Mitchell and B. Donald, "The Nature and Significance of Public Exposure to Arsenic: A Review of Its Relevance to Southwest England," *Environmental Geochemistry and Health*, Vol. 17, No. 2, 1995, pp. 57-82. doi:10.1007/BF00146709
- [23] T. M. Agbede, S. O. Ojeniyi and A. J. Adeyemo, "Effect of Poultry Manure on Soil Physical and Chemical Properties, Growth and Grain Yield of Sorghum in Southwest Nigeria," *American-Eurasian Journal of Sustainable Agriculture*, Vol. 2, No. 1, 2008, pp. 72-77.
- [24] M. J. Jordan and M. P. Lechevalier, "Effect of Zinc Smelter Emissions on Forest Soil Microflora," *Canadian Journal of Microbiology*, Vol. 21, 1975, pp. 1855-1865. doi:10.1139/m75-269
- [25] S. T. Williams, T. McNeilly and E. M. H. Wellington, "The Decomposition of Vegetation Growing on Metal Mine Waste," *Soil Biology and Biochemistry*, Vol. 9,

1997, pp. 271-275. doi:10.1016/0038-0717(77)90034-7

- [26] M. Wood, "A Mechanism of Aluminum Toxicity to Soil Bacteria and Ecological Implications," In: R. A. Date, *et al.*, Eds., *Plant-Soil Interactions at Low pH*, Kluwer Academic Publishers, Netherlands, 1995, pp. 173-179.
- [27] S. Dahlin, E. Witter, A. M. Martensson, A. Turner and E. Baath, "Where's the Limit? Changes in the Microbiological Properties of Agricultural Soils at Low Levels of Metal Contamination," *Soil Biology and Biochemistry*, Vol. 29, 1997, pp. 1405-1415. doi:10.1016/S0038-0717(97)00048-5
- [28] R. G. Kuperman and M. M. Carreiro, "Soil Heavy Metal Concentrations, Microbial Biomass and Enzyme Activities in a Contaminated Grassland Ecosystem," *Soil Biol*ogy and Biochemistry, Vol. 29, 1997, pp. 179-190. doi:10.1016/S0038-0717(96)00297-0
- [29] K. E. Giller, E. Witter and S. P. McGrath, "Toxicity of Heavy Metals to Microorganisms and Microbial Processes in Agricultural Soils: A Review," *Soil Biology and Biochemistry*, Vol. 30, No. 10-11, 1998, pp. 1389-1414. doi:10.1016/S0038-0717(97)00270-8
- [30] B. Stenberg, "Monitoring Soil Quality of Arable Land: Microbiological Indicators," *Acta Agriculturae Scandinavica Section B. Soil and Plant Science*, Vol. 49, 1999, pp. 1-24.
- [31] T. Fan, B.A. Stewart, W. Yong, L. Junjie and Z. Guangye, "Long-Term Fertilization Effects on Grain Yield, Water-Use Efficiency and Soil Fertility in the Dryland of Loess Plateau in China," *Agriculture, Ecosystems & Environment*, Vol. 106, No. 4, 2005, pp. 313-329. doi:10.1016/j.agee.2004.09.003
- [32] S. B. Wuest, T. C. Caesar-Ton That, S. F. Wright and J. D. Williams, "Organic Matter Addition, N, and Residue Burning Effects on Infiltration, Biological, and Physical Properties of an Intensively Tilled Silt-Loam Soil," *Soil & Tillage Research*, Vol. 84, No. 2, 2005, pp. 154-167. doi:10.1016/j.still.2004.11.008
- [33] P. Wang, J. T. Durkalski, W. Yu, H. A. J. Hoitink and W. A. Dick, "Agronomic and Soil Responses to Compost and Manure Amendments under Different Tillage System," *Soil Science*, Vol. 171, No. 6, 2006, pp. 456-467. doi:10.1097/01.ss.0000227824.77488.ac
- [34] G. Tyler, "Heavy Metals in Soil Biology and Biochemistry," In: E. A. Paul and J. N. Ladd, Eds., *Soil Biochemistry*, Moral Dekker, New York, 1991, pp. 371-414.